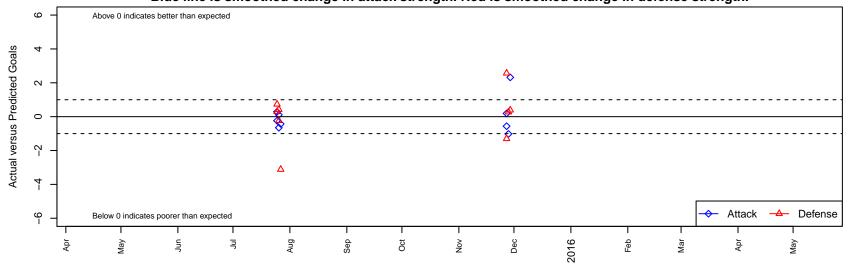
## Davis Legacy 01 Red G00

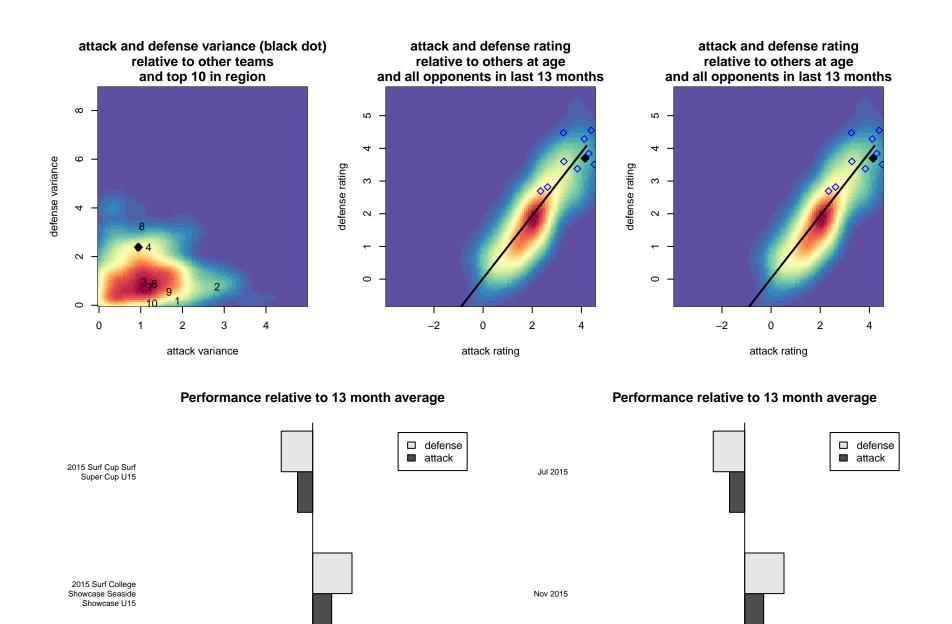
, CAN G00 total strength=1932 attack=63.47 defense=40.28 alt names used: DAVIS LEGACY 01 RED (CAN) DAVIS LEGACY 01 RED (CAN) Venues played: 2015 Surf Cup Surf Super Cup U15 2015 Surf College Showcase Seaside Showcas

Davis Legacy 01 Red G00

Dots are actual minus expected GF (blue circles) and GA (red triangles).

Blue line is smoothed change in attack strength. Red is smoothed change in defense strength.





 $^{\circ}$ 

7

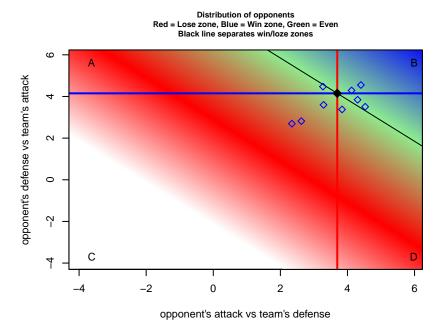
average number of goals per game relative to expected

0

7

average number of goals per game relative to expected

0



olot. A=Neither has attack advantage, B=Opponent has both attack and defense advantage, C=Opponent has both attack and defense disadvantage, D=Both have

date	home		away		venue	pred.home	pred.away
2015-11-29	Davis Legacy 01 Red G00	4	West Coast FC ECNL G00	2	2015 Surf College Showcase Seaside Showc	1.68	2.38
2015–11–28	Legends FC G00	1	Davis Legacy 01 Red G00	1	2015 Surf College Showcase Seaside Showc	1.27	2.02
2015–11–27	Slammers FC ECNL G00	3	Davis Legacy 01 Red G00	1	2015 Surf College Showcase Seaside Showc	1.70	0.81
2015–11–27	Davis Legacy 01 Red G00	0	San Diego Surf ECNL G00	0	2015 Surf College Showcase Seaside Showc	0.56	2.57
2015-07-27	Davis Legacy 01 Red G00	1	San Juan SC ECNL G00	5	2015 Surf Cup Surf Super Cup U15	1.43	1.88
2015-07-26	Crossfire Premier S Crum G00	0	Davis Legacy 01 Red G00	3	2015 Surf Cup Surf Super Cup U15	0.42	3.65
2015-07-26	Davis Legacy 01 Red G00	2	Central Valley Magic Red G00	1	2015 Surf Cup Surf Super Cup U15	1.89	0.76
2015-07-25	Slammers FC G00	0	Davis Legacy 01 Red G00	1	2015 Surf Cup Surf Super Cup U15	0.73	0.71
2015-07-25	Anaheim Surf White G00	0	Davis Legacy 01 Red G00	4	2015 Surf Cup Surf Super Cup U15	0.29	4.24